

Emerging Trends in Mega RTAs

Prof. Sajal Mathur
Centre for WTO Studies, IIFT
15 March 2012

Outline

- The Concept What are Mega RTAs?
- Some Examples of Mega RTAs
- Salient Features..... good, bad or ugly?
- Emerging Trends and Challenges: Coherence in the bilateral, regional and multilateral frameworks
- Summing up

The Concept: Mega RTAs

- What are "mega" RTAs?
 - o The actors involved or Number of parties to an agreement
 - Volume or value of trade between trading partners
 - o Depth and Scope of the RTA (subjects covered, carve outs)
- Motivation and main drivers?
 - Regional integration or other motivations (RTAs or PTAs)?
 - o Intrl. trade, business, economics or politics the main driver?
 - o Substance or hype?

Examples of Mega RTAs?

- Trans Pacific Partnership (TPP) Agreement
- EPAs (EU ACP: Post-Cotonou Arrangements)
- ASEAN plus 3 (...and more → plus 6); ASEAN India
- India EU Bilateral Trade and Investment Agreement
- Future PTAs between EU US or US China …?

• 4

TPP: Fact Sheet

- **Evolution**: Builds on the P4 Closer Economic Partnership between Brunei, Chile, New Zealand and Singapore (2005)
- Members: Nine (9) countries are currently negotiating the Trans- Pacific Partnership (TPP) Agreement viz. Australia, Brunei, Chile, Malaysia, New Zealand, Peru, Singapore, USA and Vietnam... Others may join?: Canada, Japan, Korea, Philippines, Mexico, Chinese Taipei (Taiwan)
- Coverage: Besides market access in goods (11000 TLs) and services (negative list), negotiations on investment, government procurement, rules of origin, intellectual property, standards, environment, labour, e-commerce, competition policy, custom procedures, trade remedies..
- **Timelines**: Obama Administration push to conclude TPP by end 2012 (US elections, USTR rejig, no TPA?). 10 Rounds of negotiations in 2010 2011. Last (11th) round: March 2012.

5

TPP: A "21st Century Agreement"?

- Basically a deal between a few in "emerging" Asia with USA.
- "Hub" and "Spokes". Approach being followed (US-led or building on the existing P4-CEP framework)?
- All current negotiating members of the TPP already have a number of existing trade agreements with each other.
- WTO+ and WTO-X
- By eliminating tariffs and other barriers to goods and services trade, the TPP may help in boosting world trade against the backdrop of the current impasse at Doha.

• 6

EPA: Fact Sheet

- Evolution: WTO compatibility of EU's preferences to ACP.
 Post Cotonou Economic Partnership Agreements (EPAs)
- Parties Involved: EU Member States (27) + ACP (75 +/-).
 ACP economically (38 LDCs and the rest non-LDCs) and geographically diverse grouping. EU's EPA negotiations with sub-groups within ACP (Caribbean, Pacific + Africa sub-divided into CEMAC, EAC, ESA, SADC, WAEMU)
- Coverage: Goods (EU: offer in lieu of preferences; ACP allowed carve outs (upto 20% sensitive lines) and given 15 to 25 year implementation periods.
- Also negotiations may cover services, Singapore Issues, TRIPS, standards, development assistance etc.
- Timelines: Cotonou Agreement (2000). Waiver at Doha Ministerial (2001). EPA negotiations commence with a view to concluding the agreements by end 2007. Only EPA with Caribbean concluded; interim EPAs with others.

ASEAN+3-6: Fact Sheet

- Evolution: Can ASEAN move to ASEAN+3 or ASEAN+6
- Parties Involved: ASEAN (10): Brunei Darussalam,
 Cambodia, Indonesia, Lao PDR, Myanmar, Malaysia,
 Philippines, Singapore, Thailand and Viet Nam & China,
 Japan, Korea (+3) & Australia, India and NZ (+6)
- State of Play:
- Studies being conducted in parallel on Comprehensive Economic Partnership in East Asia (Asean+6) and East Asia Free Trade Area (Asean+3)
- Four Working Groups study Economic Cooperation, Rules of Origin, Customs Procedures and Tariff Nomenclature
- First East Asia Summit (EAS) held in December 2005 at Kuala Lumpur; since then there have six such summits, the last one held in November 2011 at Bali.

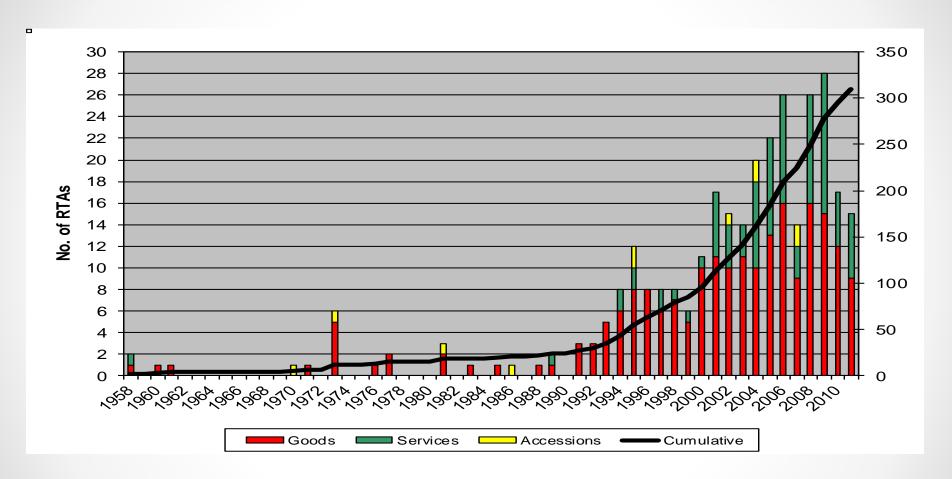
ASEAN-India: Fact Sheet

- Evolution: ASEAN-India Summit first held in 2002 (annually since then). Deeper cooperation/integration "look east"
- Parties Involved: ASEAN (10) + India
- Coverage: Goods: Over 90% of products traded. Staged implementation: Tariffs on over 4,000 product lines to be eliminated by 2016, at the earliest.
- Also ongoing negotiations on services, investment, other issues (rules of origin, dispute settlement, aviation etc.)
- Timelines: ASEAN-India Framework Agreement on Comprehensive Economic Cooperation signed in 2003. In 2009, ASEAN and India sign the ASEAN-India Trade in Goods (TIG) Agreement after six years of negotiations. The TIG Agreement enters into force in 2010.
- ASEAN- India currently negotiating Trade in Services and Investment Agreements, targeted for early conclusion.

Emerging Trends

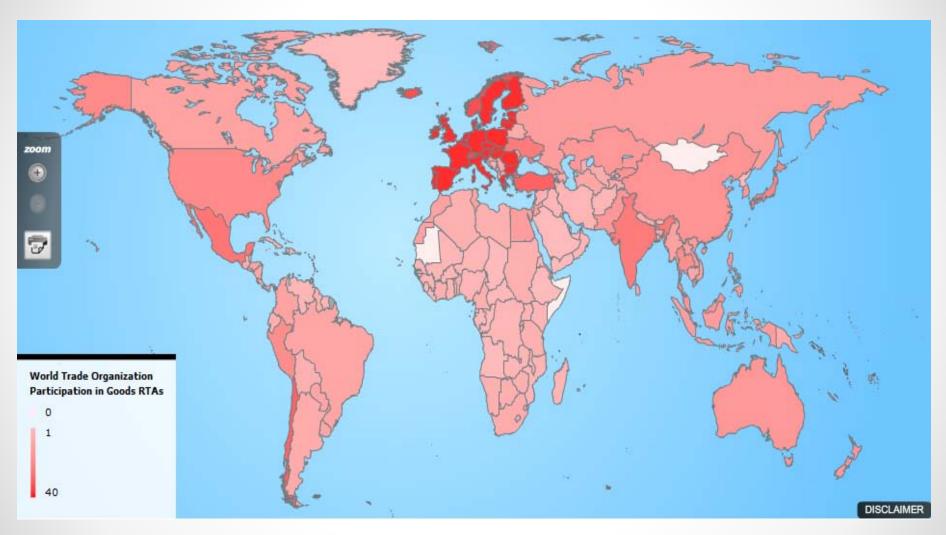
- Proliferation of RTAs / PTAs
 - o Four fold jump in PTAs: About 70 in force in 1990; 300 by 2010
 - Intra PTA trade as % of world merchandise trade doubled (18% - 1990; 35% - 2010)
 - o Geographical distribution
 - Global rush to sign up (don't want to be left out)
 - RTAs or PTAs (regional or cross-regional)
 - o Actors/Parties to RTAs
 - At same and/or different levels of development

RTAs in force: 1958 - 2011



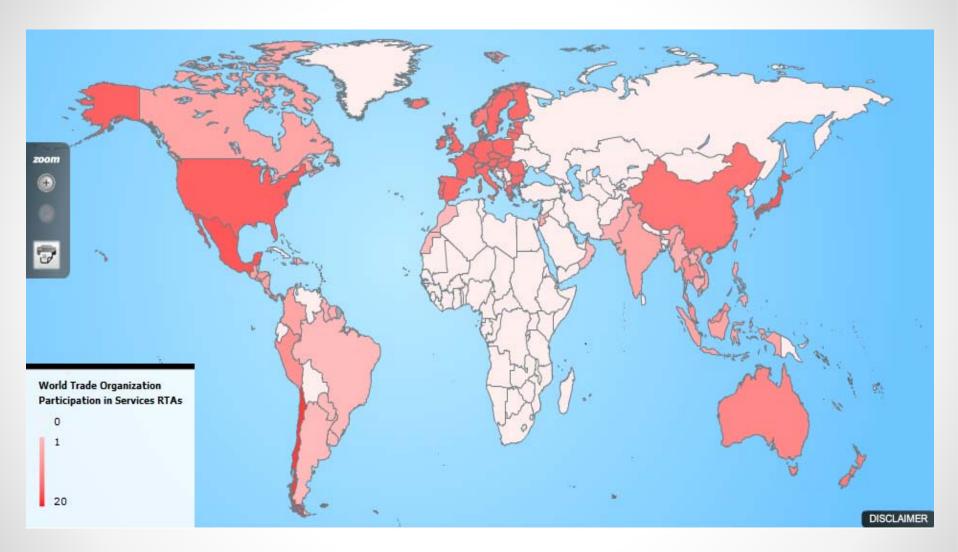
- Over 300 RTA notifications received by the GATT/WTO Secretariat
- Approx 100 RTAs in the pipeline (negotiations ongoing or not yet in force)
- Number of RTAs in force but not yet notified to the WTO?????

Participation in Goods RTAs (notified and in force till 2011)



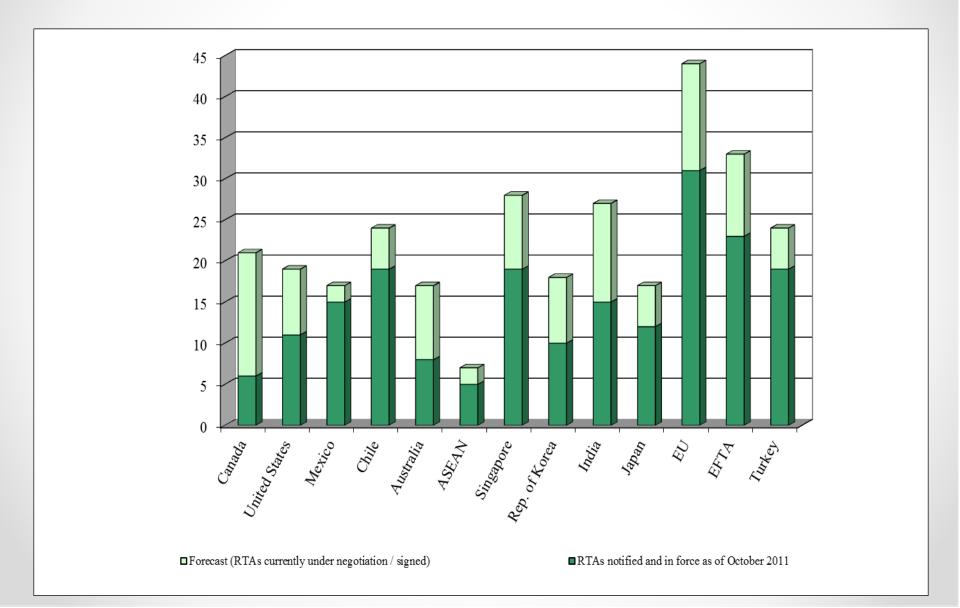
Source: WTO RTA Database, http://rtais.wto.org

Participation in Services RTAs (notified and in force till 2011)

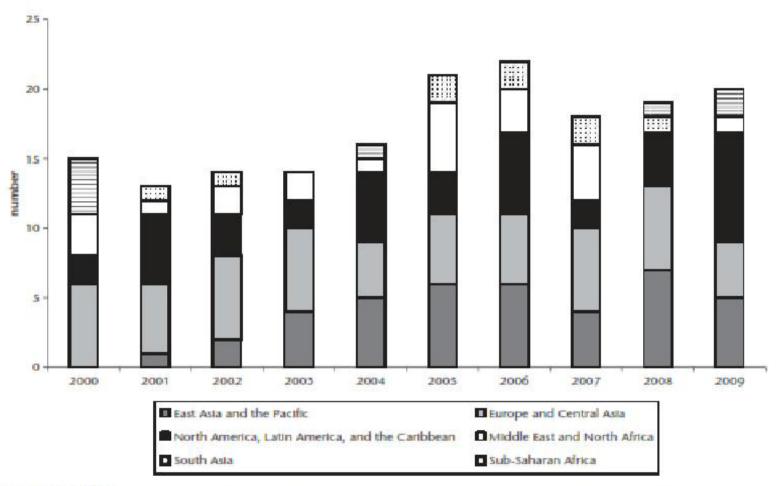


Source: WTO RTA Database, http://rtais.wto.org

Who are the active ones..?



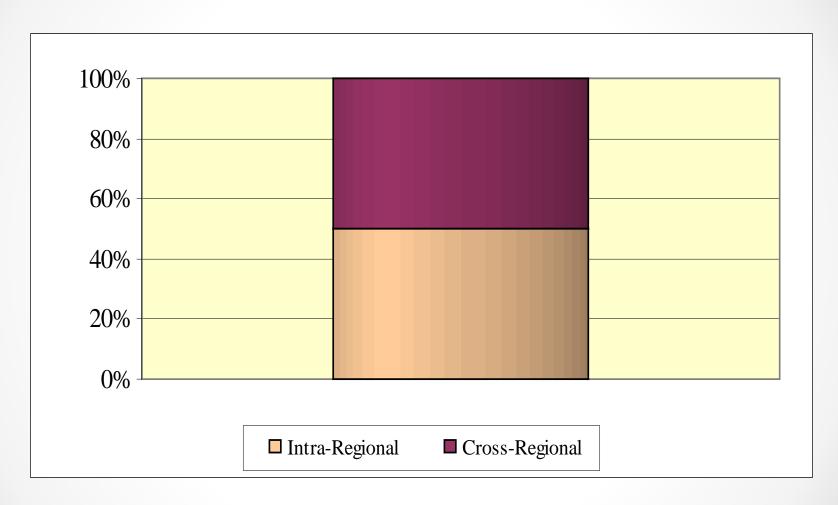
RTAs by Region (2000 – 2010)



Source: WTO Secretariat.

Note: PTA, preferential trade agreement. An effort was made to classify each PTA according to the regions of its individual parties and to avoid the use of the cross-regional category. A degree of double-counting therefore arises because, for example, an intraregional PTA is counted once, whereas a PTA involving two or more regions is counted once for each region.

RTAs or PTAs....?



Move from regional to cross-regional: This is a relatively recent trend!!

The bulk of cross-regional agreements (85%) have entered into force since 1995

> 90% of RTAs recently signed or under negotiation are cross-regional

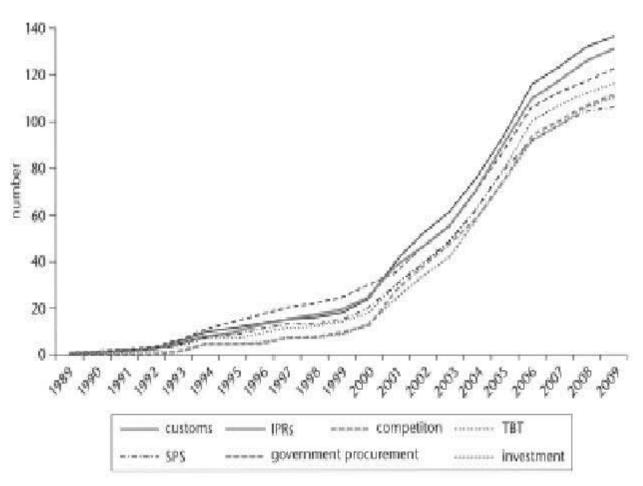
RTA/PTAs: choice of partner

	Developed only		Developed-Developing		Developing only		Total	
	Goods	Services	Goods	Services	Goods	Services	Goods	Services
1958-1964	2	1			1		3	1
1965-1969							0	0
1970-1974	5		1		2		8	0
1975-1979			2		1		3	0
1980-1984	2		1		1		4	0
1985-1989	1	1	1		2		4	1
1990-1994	7	1	3	1	7		17	2
1995-1999	20	1	7	1	8	5	35	7
2000-2003	3	1	20	7	19	6	42	14
2004-2007	7	4	20	17	22	11	49	32
2008-2010	3	1	21	13	21	14	45	28
2011-2013			5	4	4	2		
Total	50	10	81	43	88	38	219	91
	60		124		126		310	

Emerging Trends

- Scope and Coverage
 - o From "Shallow" to "Deeper" Agreements
 - Goods and Services ++++
 - WTO+ and WTO-X
 - MA & Rules: bilateral, regional or multilateral approach?
 - o Market access with RTAs: MFN duty and carve outs
 - 84% of world merchandise trade on MFN basis (2008)
 - 2% of global Ms eligible for preference margin > 10%
 - Preference utilization (info, RoO, other benefits?)
 - Mutual Recognition Agreements

RTAs/PTAs: Issues Covered



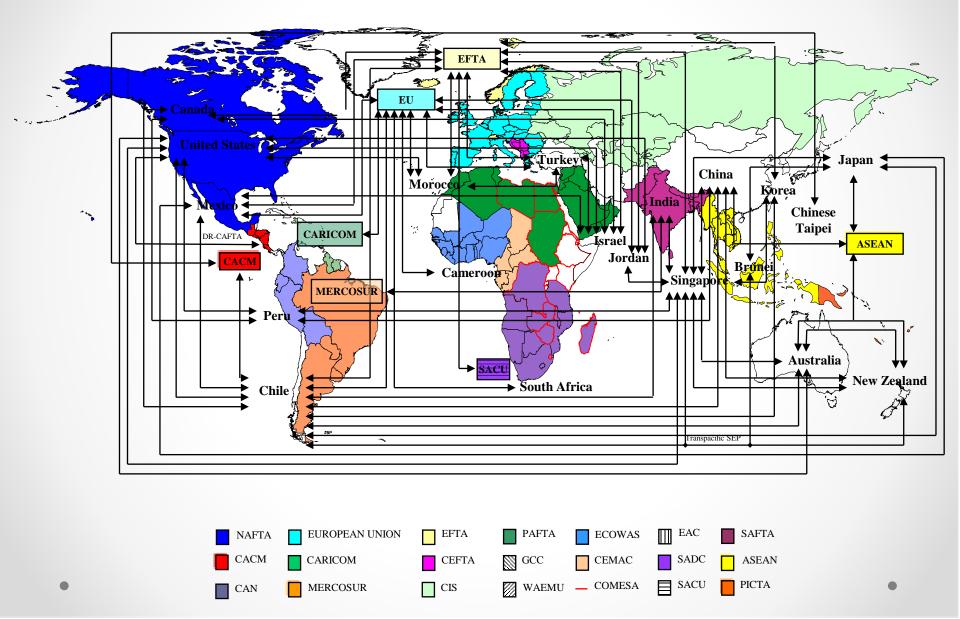
Source: WTO RTA database; World Bank Global Preferential Trade Agreements database; Global Sconomic Prospects (World Bank 2005); and additional observations based on Horn, Mavroidis, and Sapir 2010.

Note: IPRs, intellectual property rights; SPS, sanitary and phytosanitary; TBT, technical barriers to trade.

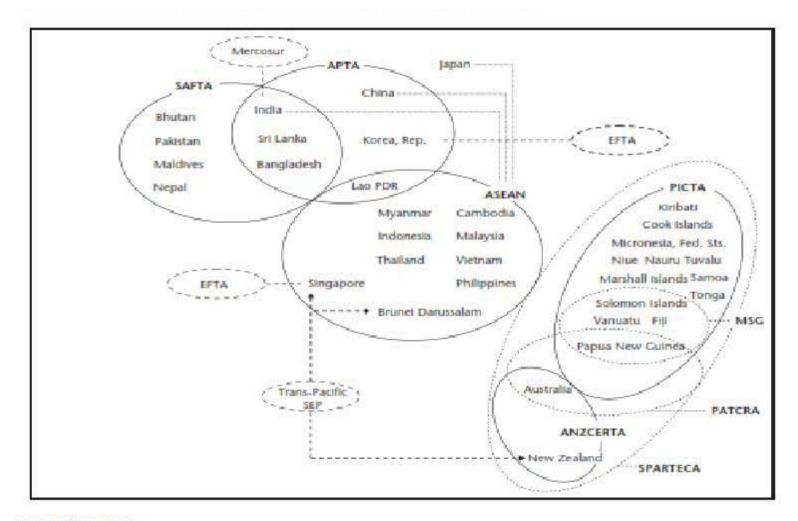
Emerging Trends

- Consolidation or Fragmentation?
 - o Examples: EPA / EU enlargement / FTAA / TPP
 - Hub and Spokes
 - Harmonization and Carve Outs
 - Opportunities and Challenges
 - o Coherence with the Multilateral Trading System
 - Building blocks or stumbling blocks
 - Trade creation or diversion
 - Is it really about market access?
 - Or is it just don't leave me out....!!

Consolidation or Fragmentation....?



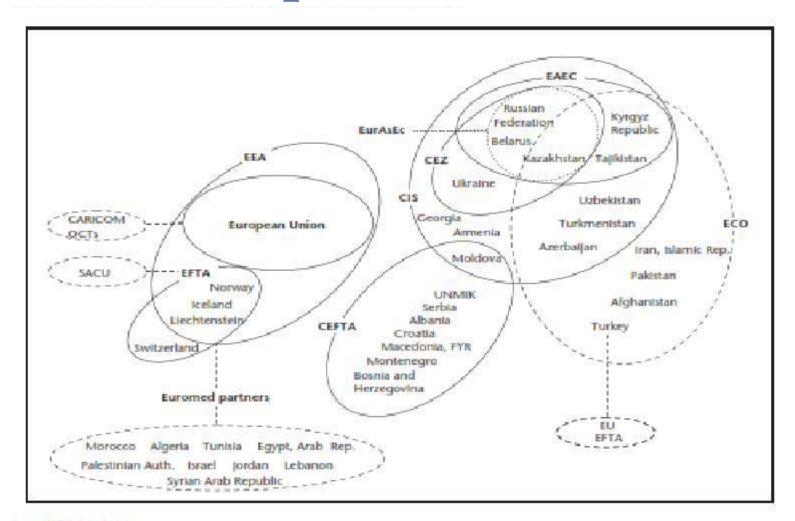
RTAs: Asia - Pacific



Source: WTO Secretariat.

Note: ANZCERTA, Australia-New Zealand Closer Economic Relations Trade Agreement; EFTA, European Free Trade Association; APTA, Asia-Pacific Trade Agreement; ASEAN, Association of Southeast Asian Nations; Mercosur, Southern Cone Common Market (Mercado Común del Sur); MSC, Melanesian Spearhead Croup: PATCRA, Papua New Guinea-Australia Trade and Commercial Relations Agreement; PICTA, Pacific Island Countries Trade Agreement; SAFTA, South Asian Free Trade Arrangement; SPARTECA, South Facific Regional Trade and Economic Cooperation Agreement; Trans-Pacific SEP, Trans-Pacific Strategic Economic Partnership.

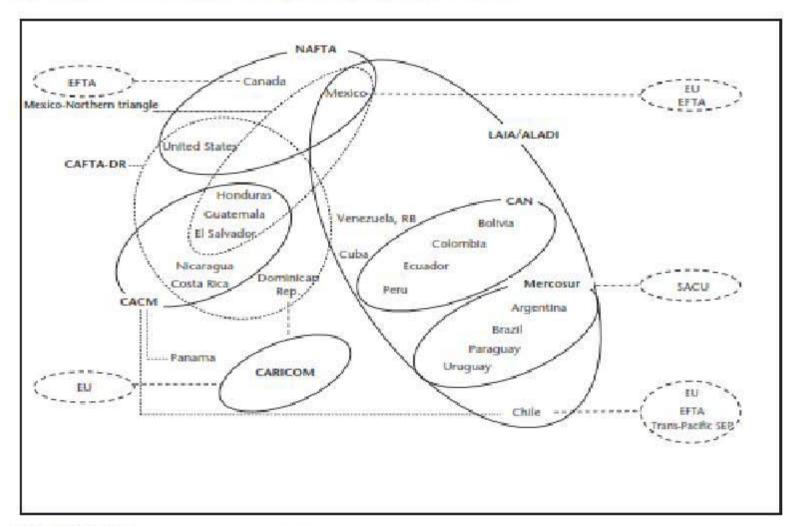
RTAs: Europe and Central Asia



Source: WTO Secretariat.

Note: CARICOM, Caribbean Community; CEFTA, Central European Free Trade Agreement; CEZ, Common Economic Zone; CIS, Commonwealth of Independent States; EAEC, European Economic Community; ECO, Economic Cooperation Organization; EEA, European Economic Area; EFTA, European Free Trade Association; EU, European Union; OCTs, Overseas Countries and Territories; SACU, Southern African Customs Union; UNIVIK, United Nations Interim Administration Mission in Kosovo.

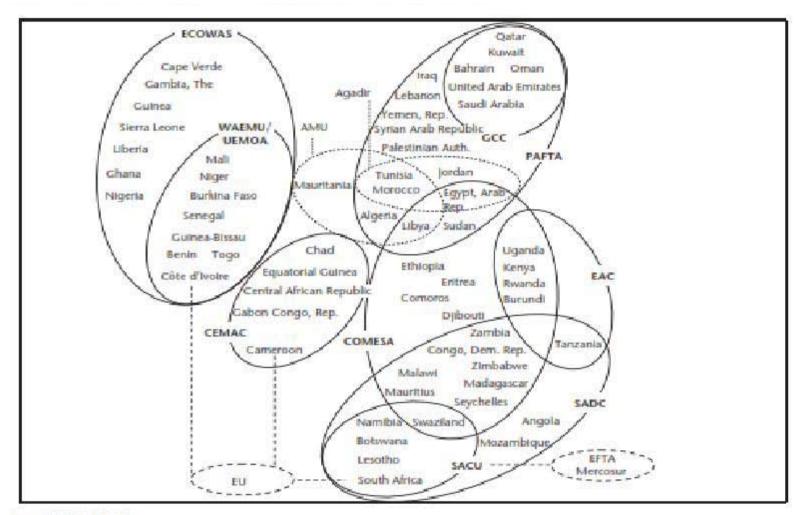
RTAs: Americas & Caribbean



Source: WTO Secretariat

Note: CACM, Central American Common Market; CAFTA-DR, Dominican Republic—Central America Free Trade Agreement; CAN, Andean Community; CARICOM, Caribbean Community; EFTA, European Free Trade Association; EU, European Union; LAIA/ALADI, Latin American Integration Association/ (Asociación Latinoamericana de Integración); Mercosur, Southern Cone Common Market (Mercado Común del Sur); NAFTA, North American Free Trade Agreement; SACU, Southern African Customs Union; Trans-Pacific SEP, Trans-Pacific Strategic Economic Partnership.

RTAs: Africa and Middle East



Source WTO Secretariat.

Note: AMU, Arab Maghreb Union; CEMAC, Economic and Monetary Community of Central Africa (Communauté Économique et Monétaire de l'Afrique Centrale); COMESA, Common Market for Eastern and Southern Africa; EAC, East African Community; ECOWAS, Economic Community of West African States; EFTA, European Free Trade Association; EU, European Union; GCC, Gulf Cooperation Council; Mercosur, Southern Cone Common Market; PAFTA, Fan-Arab Free Trade Area; SACU, Southern African Customs Union; SADC, Southern African Development Community; WAEMU/UEMOA, West African Economic and Monetary Union/Union Économique et Monétaire Ouest-Africaine.

Summing up

- Mega or Mini RTAs/PTAs.... Does this matter?
- Proliferation of PTAs/RTAs

- 21st Century Agreements: Market Access +
- Implications for the global trading system.

Thanks for your attention!!!

Comments / Questions?

Sajal Mathur

CWS, IIFT

e-mail: smathur@iift.ac.in